

CORPORATE PRESENTATION 3Q17 RESULTS

NOVEMBER 2017



DISCLAIMER

The information contained in this presentation concerning projections of Votorantim S.A. and its subsidiaries ("Votorantim") may be deemed to include statements which constitute forward-looking statements within the meaning of Section 27A of the Securities Act of 1933, as amended, Section 21E of the Securities Exchange Act of 1934, as amended, and the safe harbor provisions of the U.S. Private Securities Litigation Reform Act of 1995. These forward-looking statements can be identified by terminology such as "will," "expects," "anticipates," "future," "intends," "plans," "believes," "estimates" and similar statements. Statements that are not historical facts, including statements about Votorantim's beliefs and expectations, are forward-looking statements. Such forward-looking statements involve a certain inherent degree of risk and uncertainty with respect to business, financial, trend, strategy and other projections, and are based on assumptions, data or methods which, although considered reasonable by Votorantim at the time, may turn out to be incorrect or imprecise, or may not be possible to realize, or may differ materially from actual results, due to a number of important factors. The forward-looking statements in this presentation reflect the current belief of Votorantim as of the date of this presentation and Votorantim cannot guarantee that expectations disclosed in this presentation will prove to be correct and does not undertake, and specifically disclaims no obligation to update any forward-looking statements, which speak only for the date they are made.

The market and competitive position data, including market forecasts, used throughout this presentation were obtained from internal surveys, market research, publicly available information and industry publications. Although Votorantim has no reason to believe that any of this information or these reports are inaccurate in any material respect, Votorantim has not independently verified the competitive position, market share, market size, market growth or other data provided by third parties or by industry or other publications and therefore do not make any representation as to the accuracy of such information.

This presentation and its contents are proprietary information and may not be reproduced or otherwise disseminated in whole or in part without Votorantim's prior written consent.

EBITDA (Earnings Before Interest, Taxes, Depreciation and Amortization) is a non-GAAP financial measure not recognized by the International Financial Reporting Standards (IFRS) calculated by Votorantim in accordance with its financial statements and consists of the net profit, adding the expenses of current and deferred income tax and social contribution, the net financial result and the expenses with depreciation and amortization. Adjusted EBITDA consists of non-recurrent items, or items with or without direct impact on the Votorantim's cash, in a way to best reflect this measure, such as: capitalized financial obligations, merge and acquisition operations and dividends received. Adjusted EBITDA is not a financial measure of performance, according to the applicable accounting rules in Brazil, or by the IFRS, issued by the International Accounting Standard Board (IASB) and should not be considered as an alternative to other financial measures, such as the Votorantim's operational cash flow, or as a liquidity measure.



JOÃO MIRANDA CEO Votorantim S.A.



MARKET HIGHLIGHTS

GLOBAL

U.S. GDP better than expected in the 3Q17

Strong domestic demand in Eurozone

In China, supply-side reforms and capacity cuts

BRAZIL

Lower interest and inflation rates projections by year-end

Confidence levels improving

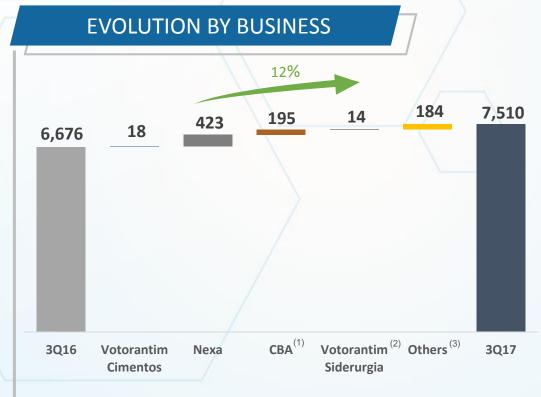
Potential delay in social security reform



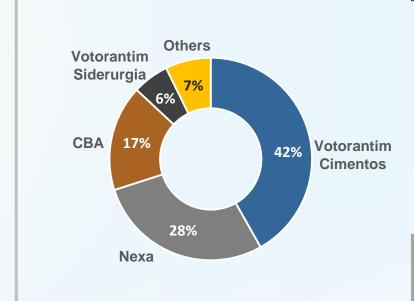


CONSOLIDATED NET REVENUES

(R\$ MILLION)



BREAKDOWN BY BUSINESS



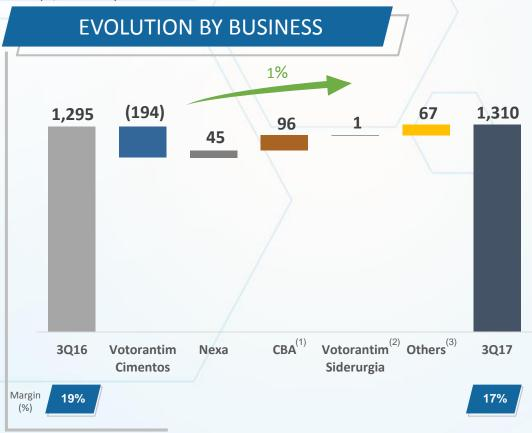
- Higher metals average price, primarily zinc and aluminum.
- Commercial strategy to sell the energy surplus with higher prices.
- Brazilian cement operations: despite lower sales volume and prices in 3Q17, there is a positive price trend.

- 1. Results from Nickel operations were incorporated to CBA.
- Includes Argentina and Colombia.
- Includes Holding, Energy, eliminations and others.

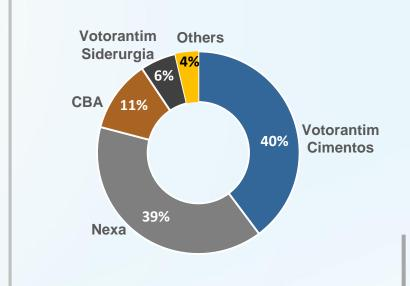


CONSOLIDATED ADJUSTED EBITDA

(R\$ MILLION)



BREAKDOWN BY BUSINESS



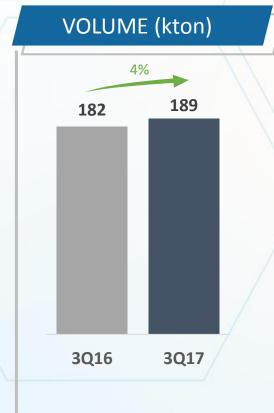
- In Brazil, cement adjusted EBITDA was negatively impacted by the decrease in prices and sales volume, and by non-recurring adjustments.
- Higher LME metals and energy prices contributed to offset the negative impacts.

- . Results from Nickel operations were incorporated to CBA.
- 2. Includes Argentina and Colombia.
- Includes Holding, Energy, eliminations and others.



VOTORANTIM SIDERURGIA- ARGENTINA AND COLOMBIA RESULTS

(R\$ MILLION)







- Brazil: entered into an asset combination with ArcerlorMittal and waiting for CADE's decision.
- Argentina: better results due to higher sales volume and prices, driven by a recovery in the country's economy.
- Colombia: slightly increase in prices in the domestic market were not sufficient to offset lower sales volume, still reflecting the slowdown in demand.



NEXA RESOURCES

NEW BRAND FOR THE ZINC AND BY-PRODUCTS BUSINESS

nexa

IPO in numbers

Shares outstanding

Offered shares

133,320,513

35,650,000

New investors acquired 27% of Nexa shares

Net proceeds

Primary tranche

Secondary tranche

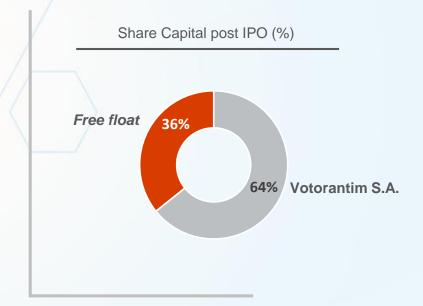
US\$ 311.6 mm

US\$ 230.3 mm

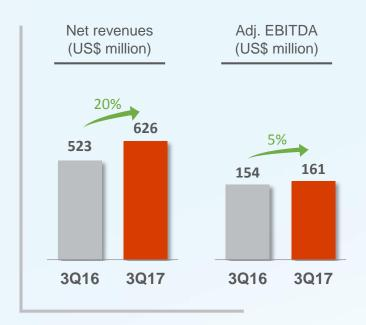
Nexa

Votorantim S.A.

- Nexa Resources is listed in the New York Stock Exchange (NYSE) and Toronto Stock Exchange (TSX) under the ticker symbol NEXA.
- The company now holds its results call separately from Votorantim S.A.
- For more details, please go to www.nexaresources.com/investors



 IPO was a major step for Nexa growth plan, allowing the company to accelerate its investments on zinc greenfield and brownfield projects.

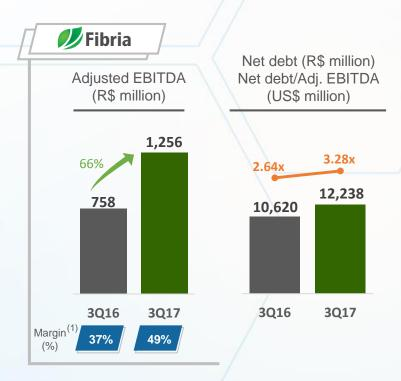


- Higher net revenues, mostly driven by base metals positive outlook.
- Stable metallic zinc sales volume, but lower zinc mining production.
- Net debt/adjusted EBITDA of 0.77x as of September 30, 2017.



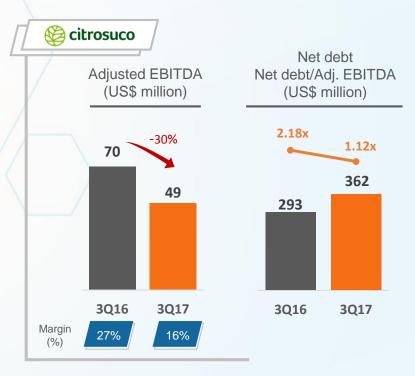
OTHER INVESTEE COMPANIES

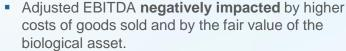
RECOGNIZED BY EQUITY METHOD



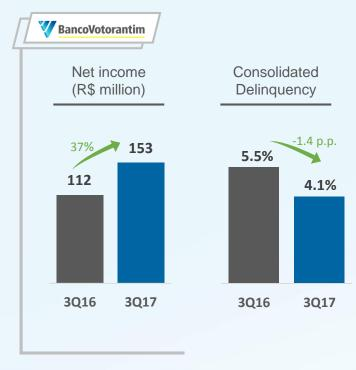


- Output of the new Horizonte 2 line 53% higher than estimated.
- Leverage reduction to 3.28x from 3.75x in 2Q17, in USD, below financial policy limit.





- Higher prices and sales volume, especially of NFC, positively affected the results.
- FCOJ average price of US\$ 2,334/ton in 3Q17 compared to US\$ 1,970/ton in 3Q16.



- Net income confirmed the consistent results, driven mainly by the retail sector.
- Auto finance loan origination volume 17.5% higher than 3Q16.
- Comfortable Basel Ratio: 14.6%, higher than the minimum capital requirement of 10.5%.

^{1.} Calculation excludes pulp sales from agreement with Klabin



OSVALDO AYRES

CFO Votorantim Cimentos

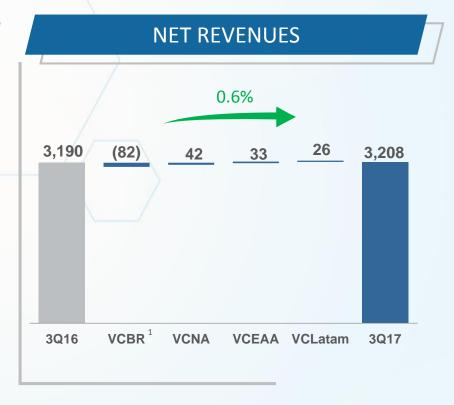


CEMENT RESULTS

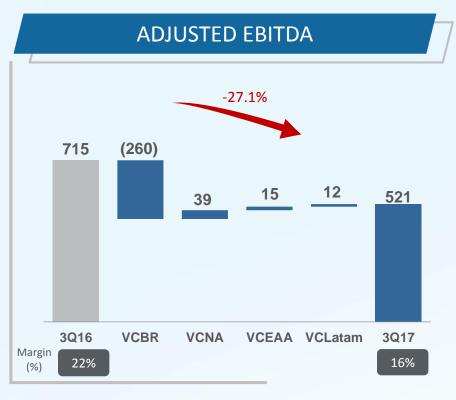
(R\$ MILLION)



Flat sales volume, reflecting different dynamics among the regions.



 Net revenues increased, reflecting improved market conditions in all regions outside Brazil.



- On a like-for-like basis, excluding one-offs, adj. EBITDA drop 8.4%, with an adj. EBITDA Margin of 20.4%.
- Margins remained strong in VCNA and VCEAA.

^{1.} Includes eliminations in Brazil



(R\$ MILLION)

VCBR



- Cement market reduced its contraction pace, 4.7% drop in 3Q17 YoY as per SNIC.
- R\$ 134 mm one-offs negatively impacted results, on a like-for-like basis adj. EBITDA drop 45.4%.
- Strict cost control.

Adj. EBITDA Capex

1,587 18 60

1,669 278 148

VCNA



Charlevoix

Estimated start-up on 2Q18 (increased capacity of 0.6 Mtpy)


- High single-digit price growth in the US more than offsetting some volume softness in the US Great Lakes markets.
- Ontario market experienced strong demand with increased investments in infrastructure and higher residential spending.
- 3Q17 adj. EBITDA increased by 15.6% in USD YoY, reaching margin of 36.9%.



VCEAA



- Adj. EBITDA increased by 10.8% in EUR due to robust operational performance, strong results in Morocco, higher volumes and prices in India and recovered Chinese cement market.
- Record volumes in Turkey due to Sivas recent expansion.

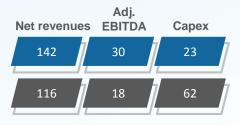


VCLatam

Votorantim Cimentos



- Bolivia's results benefited from recent capacity added and exports to border countries.
- Uruguay posted increased results on the back of higher exports to Argentina.



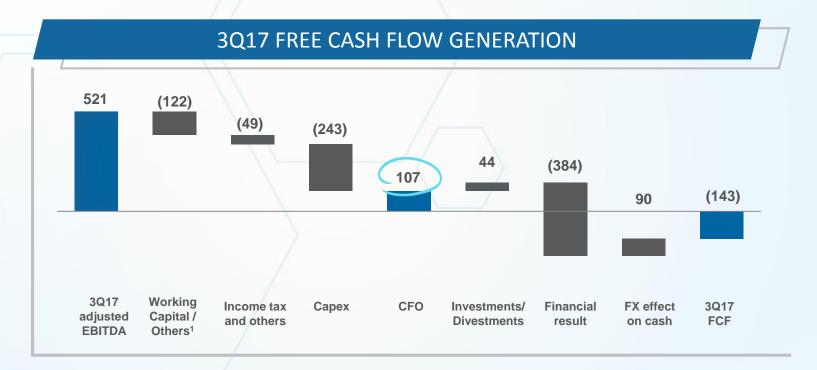
3Q17



Includes eliminations in Brazil



CASH FLOW GENERATION





CAPEX

- Despite the negative impact of non-cash items, working capital improved due to inventory level advances in all clusters, aligned with better DPO in VCEAA and VCBR and lower DSO in VCNA mainly through its Securitization facility.
- Divestment of Florida and Chinese assets to further benefit cash flow.

Moving towards the end of the current investment cycle.

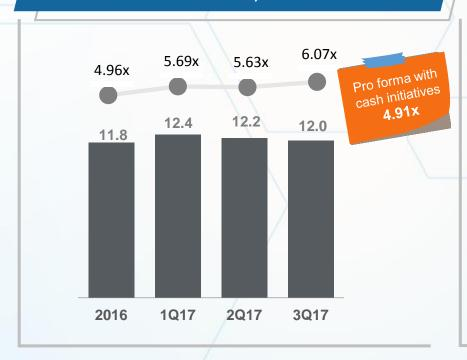
^{1.} Includes non cash items



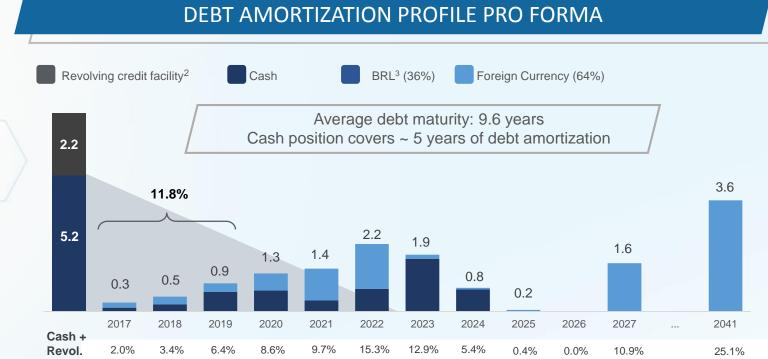
LIQUIDITY & INDEBTEDNESS

(R\$ BILLION)

NET DEBT¹ & NET DEBT/ADJ. EBITDA LTM







R\$ 654 mm of short and medium term debt already repaid in November 2017.

- Net debt includes MTM from 4131 loans
- 2. Includes revolving credit facility of US\$ 700 MM due in 2020 and does not include US\$ 230 mm VCNA revolving line maturing in 2020
- 3. Includes 4131 as BRL due to cross currency swap





ALUMINUM MARKET AND SALES

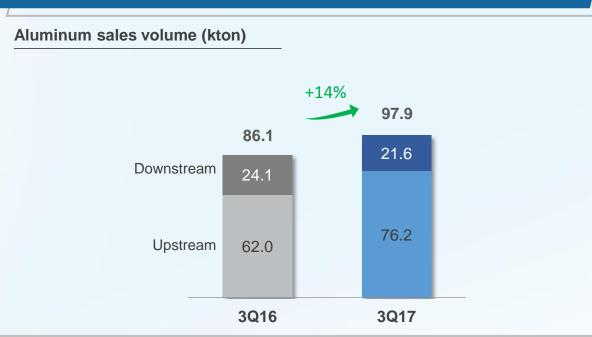
Higher aluminum prices in BRL and increased sales of value-added products

MARKET FUNDAMENTALS



Higher aluminum prices in USD and BRL, driven by ongoing supply reforms in China and deficit ex-China. Higher energy prices, driven by a dry season in Brazil.

SALES VOLUME



Higher sales volume, with increased participation of valueadded products in both upstream and downstream segments.

^{1.} Energy prices in the Southeast and Midwest regions in Brazil, according to CCEE

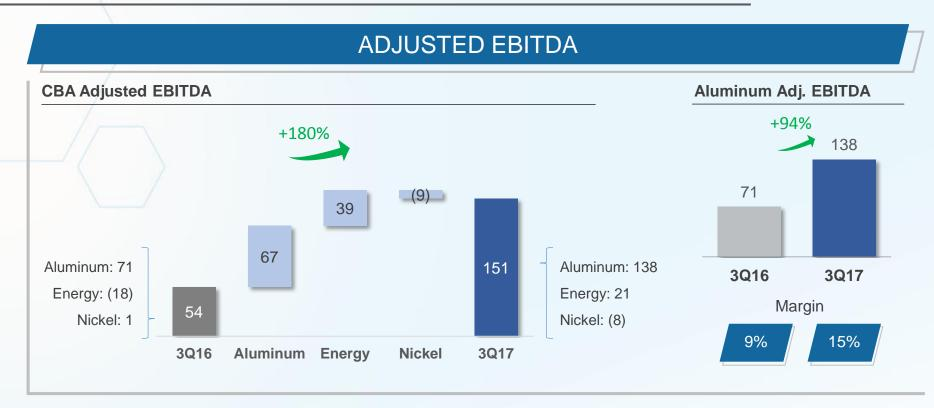


OPERATIONAL RESULTS

Favorable scenario and results from cost competitiveness measures

(R\$ million)

NET REVENUES +18% 1,250 1,055 Nickel 0 330 Energy 282 Aluminum 773 908 3Q16 3Q17



Adjusted EBITDA up by 180% favored by higher energy sales and positive results from aluminum business, driven by higher LME prices, higher sales of value added products and operational performance improvements. Cost saving initiatives and project innovation have also enhanced 3Q17 results.

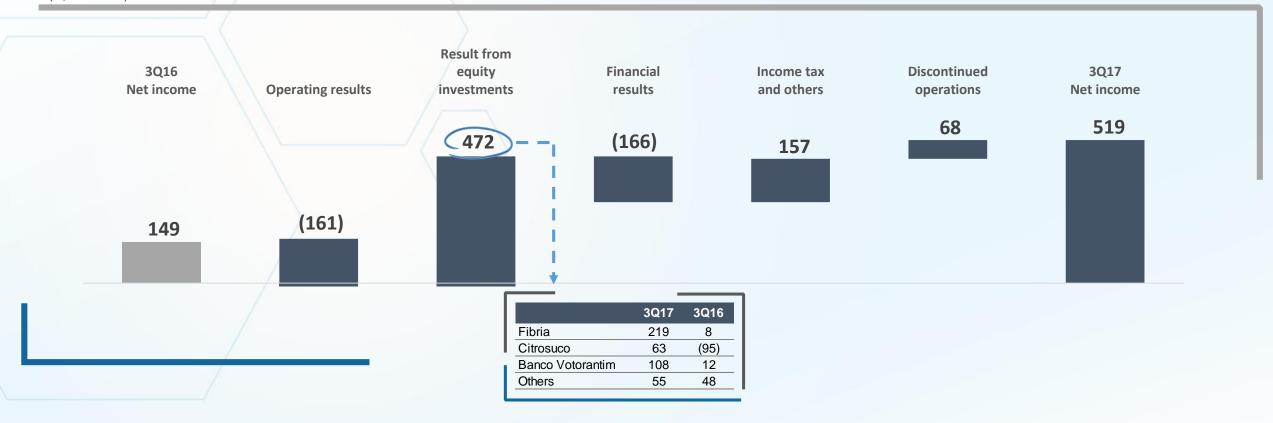


SERGIO MALACRIDA CFO Votorantim S.A



CONSOLIDATED NET INCOME

(R\$ MILLION)

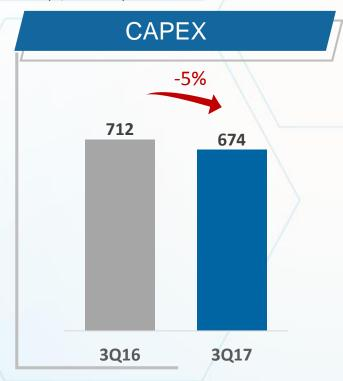


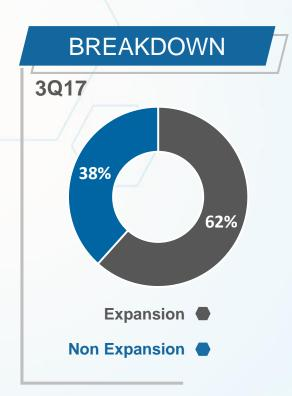
- Operating results negatively impacted by non-recurring adjustments in the cement operations, partially offset by higher LME metals and energy prices.
- Better results of investees, which are the companies recognized by equity method, especially Fibria, Citrosuco and Banco Votorantim.

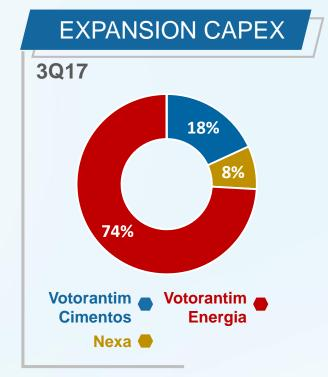


INVESTMENTS

(R\$ MILLION)







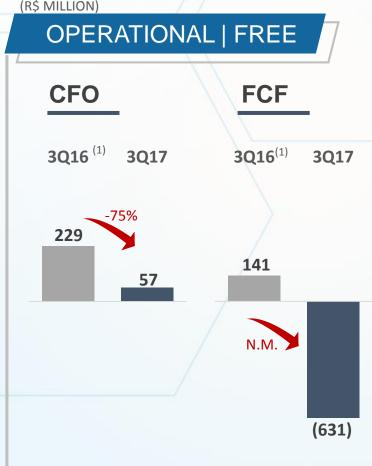
EXPANSION CAPEX:

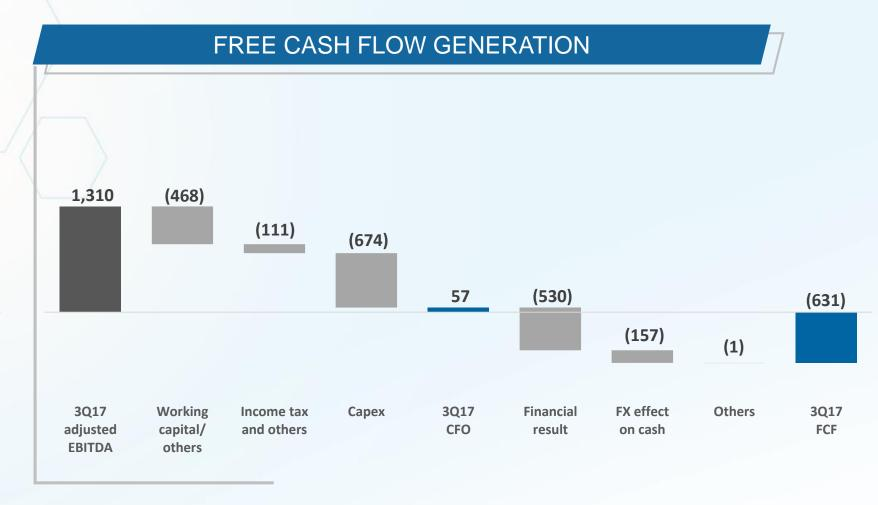
- Votorantim Cimentos: start-up of Charlevoix plant expansion estimated for 1S18.
- Votorantim Energia's wind power generation project (Ventos do Piauí) is on schedule and all the wind turbines should be installed in Dec/17.
- Nexa: extension of Vazante's life of mine.



CASH GENERATION

(R\$ MILLION)



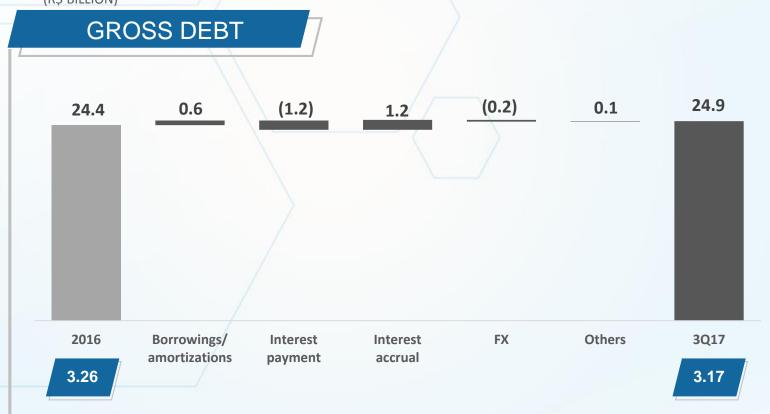


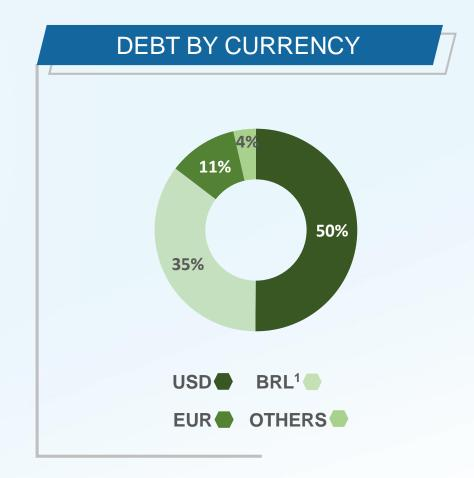
^{1.} Includes Brazilian Long Steel operations results



GROSS DEBT

(R\$ BILLION)



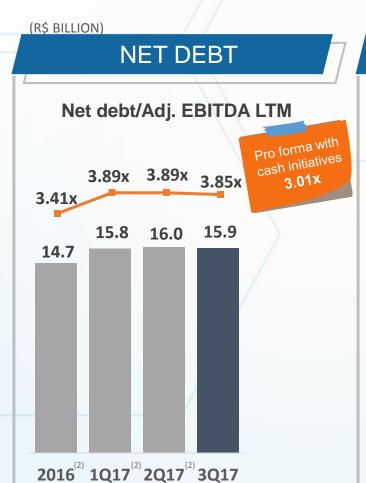


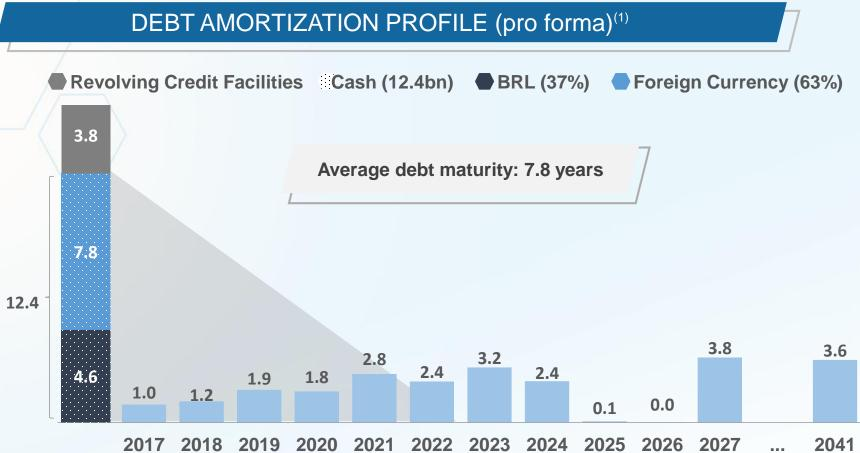


^{1. 4131} bilateral loan considered as BRL due to the cross-currency swap



LIQUIDITY POSITION AND EXTENDED DEBT PROFILE





^{1.} Pro forma includes early repayment on November, 2017 of debenture maturing in 2021 and 4131 loan maturing in 2020. Also considers cash reduction to prepay debt, proceeds from divestments and Nexa's IPO.

Restated value.



JOÃO MIRANDA CEO Votorantim S.A.



FINAL REMARKS

Nexa IPO.

Continued VSA support for Votorantim Cimentos.

Pro-forma leverage presenting a downward trend.

Better economic environment in Brazil.

Brazilian presidential election in 2018.

