



Disclaimer

The information contained in this presentation concerning projections of Votorantim Industrial S.A. and its subsidiaries ("Votorantim") may be deemed to include statements which constitute forward-looking statements within the meaning of Section 27A of the Securities Act of 1933, as amended, Section 21E of the Securities Exchange Act of 1934, as amended, and the safe harbor provisions of the U.S. Private Securities Litigation Reform Act of 1995. Such forward-looking statements involve a certain degree of risk and uncertainty with respect to business, financial, trend, strategy and other projections, and are based on assumptions, data or methods which, although considered reasonable by Votorantim at the time, may turn out to be incorrect or imprecise, or may not be possible to realize, or may differ materially from actual results, due to a variety of factors. Votorantim cannot guarantee that expectations disclosed in this presentation will prove to be correct and does not undertake, and specifically disclaims any obligation to update any forward-looking statements, which speak only for the date they are made.

The market and competitive position data, including market forecasts, used throughout this presentation were obtained from internal surveys, market research, publicly available information and industry publications. Although Votorantim has no reason to believe that any of this information or these reports are inaccurate in any material respect, Votorantim has not independently verified the competitive position, market share, market size, market growth or other data provided by third parties or by industry or other publications and therefore do not make any representation as to the accuracy of such information.

This presentation and its contents are proprietary information and may not be reproduced or otherwise disseminated in whole or in part without Votorantim's prior written consent.



- 1 Financial Highlights
- 2 Operational Performance
- **3** Closing Remarks



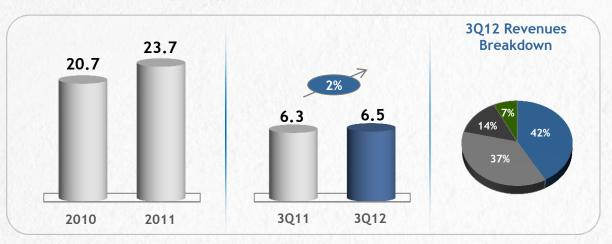
- 1 Financial Highlights
- 2 Operational Performance
- 3 Closing Remarks



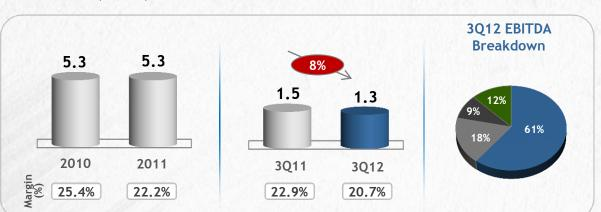
Portfolio diversification: Cement, Long Steel and Pulp partially offset Metals' weak operational results

■ Cement ■ Metals ■ Long Steel ■ Pulp

Net Revenues (R\$ bn)



EBITDA (R\$ bn)



Highlights

Cement

 Investments in production capacity increased revenues and EBITDA on the back of solid Brazilian infrastructure and housing markets

Long steel

 Prices and EBITDA recovery due to improvement in the industry dynamics

Pulp

 Firm demand, stable prices in the international market and cost control resulted in higher EBITDA margin

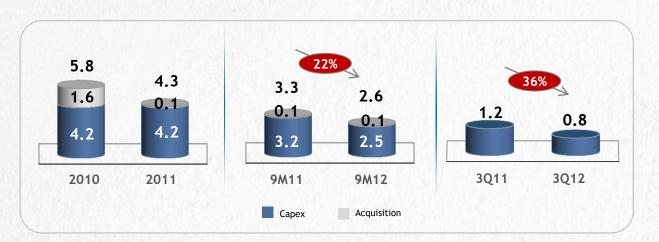
Metals

- Weaker than expected operational performance coupled with lower LME prices had a negative effect on EBITDA
- Management focused on EBITDA recovery and performance improvement

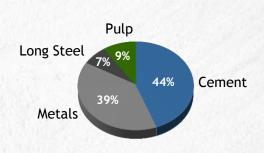


Selective approach to expansion projects in connection with deleverage commitment

Total Investments⁽¹⁾ (R\$ bn)



3Q12 CAPEX breakdown by business units⁽¹⁾



Highlights

Expansion projects amounted to R\$389 million or 51% of total CAPEX in 3Q12

Cement: Increase in production capacity represented 59% of total expansion CAPEX (R\$230 million) in the quarter

Metals: Mainly sustaining in Brazil (R\$124 million) and expansion of Cerro Lindo mine (R\$103 million) in Peru

Long Steel: Expansion CAPEX focused on Sitrel project, which will increase laminated capacity by 150 kt in 2013

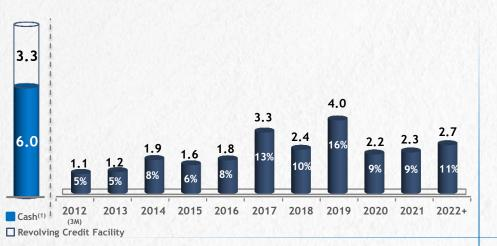
Pulp: Forest development and industrial maintenance

(1) Pulp: Fibria @ 29.42%

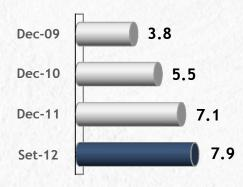


Smooth amortization schedule allows VID to focus on further improvement of funding mix

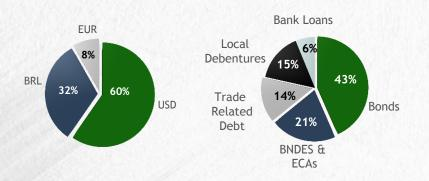
Debt Amortization schedule (R\$ bn) as of 09/30/12



Average Debt Maturity (years)



Funding Mix



Highlights

Average debt maturity of 7.9 years

Cash equals 3.4 years of debt amortization

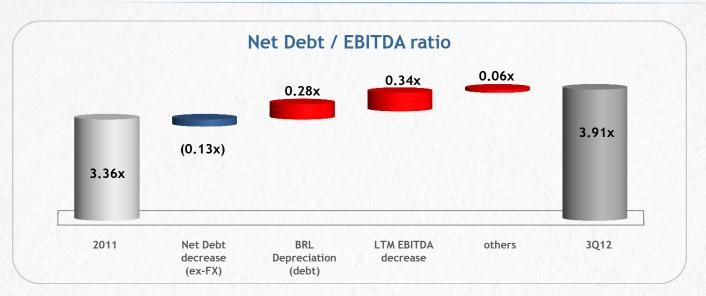
No funding requirement in the short term and continuous focus on liability management

⁽¹⁾ Cash and cash equivalent

⁽²⁾ Last twelve months



Leverage temporarily affected by lower LME prices and BRL depreciation



Highlights

Excluding FX effect, net debt decrease reinforces VID's commitment to financial discipline

8% BRL depreciation increased YTD total debt by R\$1.5 billion

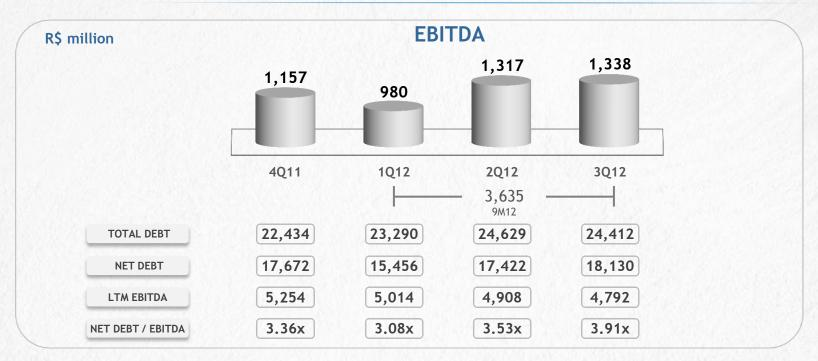
Challenging market conditions reflected by lower LME prices and weaker than expected operational performance in Metals decreased LTM EBITDA by 9%

Management commitment towards EBITDA recovery and financial discipline shall change the leverage ratio trend in December 2012, assuming stable LME prices and FX

Cash flow structurally long in USD benefits from BRL devaluation



Current leverage was negatively impacted by 4Q11 and 1Q12 EBITDA



Highlights

VID's quarterly EBITDA has been over R\$ 1.3 billion in the last two quarters. 4Q12 perspectives:

- Robust Cement business continuing to deliver solid results
- Maintenance of EBITDA margin due to price outlook for Long Steel
- Positive Pulp market momentum supportive of current prices and EBITDA margin
- Focus on Metals operational performance to improve LTM EBITDA



- 1 Financial Highlights
- 2 Operational Performance
- **3** Closing Remarks

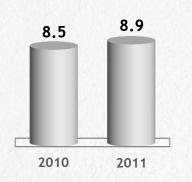


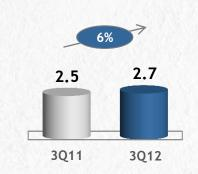
Cement



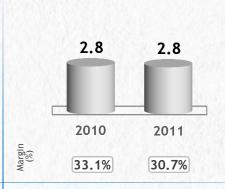
61% of VID's EBITDA

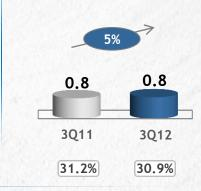
Revenues (R\$ bn)






EBITDA (R\$ bn)



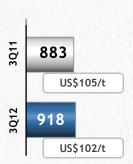


Sales Volume (k t)

Brazil and LatAm



North America



Highlights

Revenues and EBITDA increase supported by solid Brazilian operations and stronger North America market. Prices were up 4% in Brazil

Volumes highlights include a 15% increase in the Southern region of Brazil on the back of additional installed capacity

Lower pet coke prices (4%) along with a 5% increase in energy efficiency contributed to EBITDA improvement

Mr. Walter Schalka resigned as CEO. Mr. Paulo Henrique O. Santos, a Votorantim senior executive for 20 years, was appointed as the interim CEO

Average Prices

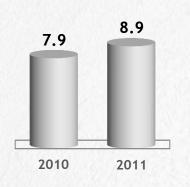


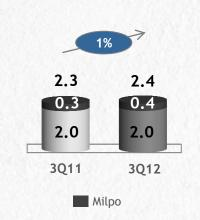




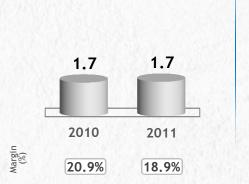
18% of VID's EBITDA


Revenues (R\$ bn)





EBITDA (R\$ bn)





Sales Volume (k t)



Highlights

Substantial decrease in LME prices negatively impacted all Metals businesses, with the exception of zinc

Aluminum: Weaker EBITDA as a result of higher exports and offgrade aluminum production on the back of continued operational adjustments. Production capacity has been stabilized

Nickel: Higher cost and nickel concentrate inventory negatively impacted EBITDA in the quarter

Zinc: Solid performance in the Brazilian market along with lower imports supportive of 10% EBITDA increase y-o-y

Average Prices

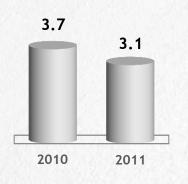


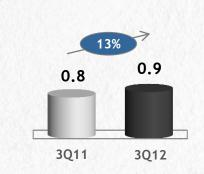




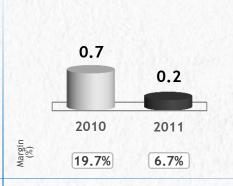
9% of VID's EBITDA


Revenues (R\$ bn)



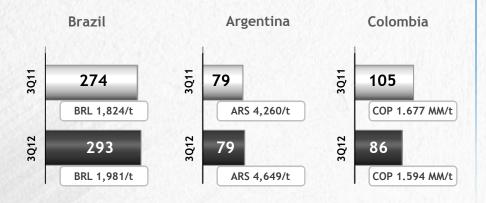


EBITDA (R\$ bn)





Sales Volume (k t)



Highlights

Favorable long steel market coupled with weaker BRL supportive of revenues and EBITDA increase

Improved prices and sales volume (9% and 7%, respectively) in Brazil along with lower energy cost contributed to higher margin

In Colombia, EBITDA increased on the back of lower natural gas (3%) and coke costs (9%)

Higher prices in Argentina (9%) were partially offset by flat volumes and higher cost inflation

Average Prices



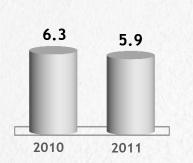


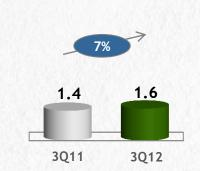


12% of VID's EBITDA

(at 29.42% participation)

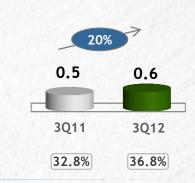
Revenues⁽¹⁾ (R\$ bn)






EBITDA⁽¹⁾ (R\$ bn)





Sales Volume (k t)



Average Prices CIF Europe

Highlights

Sales volume increased by 2% driven by strengthened market pulp demand in the quarter, mainly from China

EBITDA was up 20% y-o-y, mostly due to the higher average net pulp prices in BRL $\,$

Deleverage commitment: Sale of Losango's forest assets in Rio Grande do Sul totaled R\$ 615 million



2012 Outlook



(1) Company figures as of September, 2012



2012 Outlook (cont.)



HIGHLIGHTS

- Modest signs of improvement.
 Supply growing slower then consumption
- Short term still pressured reflecting a weak period for stainless steel consumption
- Potential recovery in prices driven by supply adjustments
- Chinese copper demand uncertainties cushion expectations over prices in the last quarter of 2012



- 1 Financial Highlights
- 2 Operational Performance
- **3** Closing Remarks



Closing remarks

- Consistent performance from Cement, Long Steel and Pulp businesses
- Leverage deviated from the target as a result of both effects:
 - Debt was negatively impacted by BRL depreciation
 - Metals' EBITDA frustration due to weaker than expected operational performance coupled with decreased LME prices
- Management committed to pursue operational excellence and deleverage